



## LET'S LEARN TO USE THE ELEVATOR SAFELY!



DON'T GET ON THE ELEVATOR

IF IT'S FULL.



IF THERE ARE TWO OR MORE ELEVATORS, ONLY CALL ONE.



WAIT FOR THE NEXT ELEVATOR IF THE DOORS ARE CLOSING.



CHECK TO BE SURE THE FLOOR SURFACE IS EVEN WITH THE ELEVATOR.




KNOW WHERE THE STAIRS ARE LOCATED IN CASE OF A BUILDING EMERGENCY.



ONLY PRESS ONE ARROW WHEN YOU CALL THE ELEVATOR.

## LET'S COLOR!



PRESS ONLY ONE OF THE BUTTONS! PRESSING TWO OR MORE WON'T MAKE THE ELEVATOR ARRIVE ANY FASTER!




CHILDREN SHOULD RIDE WITH AN ADULT AND SHOULDN'T PLAY ON ELEVATORS.



IF YOU'RE GOING TO A HIGH FLOOR, RIDE IN THE BACK OF THE ELEVATOR.



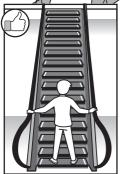
IN CASE OF AN EMERGENCY, PUSH THE EMERGENCY BUTTON AND CALMLY WAIT FOR THE RESCUERS.



FOLLOW THE RULES AND TEACH ALL YOUR FRIENDS.

## TKS

## **CORRECT ESCALATOR USE**



RIDE IN THE MIDDLE OF THE STEP, LOOK FORWARD AND HOLD HANDRAILS.



KEEP BOTH FEET ON THE STEPS



DON'T USE STROLLERS OR SHOPPING CARTS.



HOLD PETS IN YOUR ARMS.



DON'T REST YOUR FEET ON THE EDGE OR LEAN ON BRUSHES.



BE CAREFUL IF YOU RIDE AN ESCALATOR WITH LONG CLOTHES.



DON'T SIT ON THE STEPS.



CHILDREN SHOULD ONLY RIDE WITH AN ADULT.



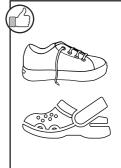
DON'T LEAN ON THE HANDRAIL.



USE THE ELEVATOR IF YOU ARE CARRYING A LOT OF BAGS.



NEVER GO THE WRONG WAY.



TIE YOUR SHOELACES AND PICK YOUR FEET UP WHEN YOU STEP OFF THE ESCALATOR.

